GRAND CANYON GUIDE 10.1

AN AMATEUR'S REVIEW OF BACKPACKING TOPICS

FOR THE

T254 - EXPEDITION TO THE GRAND CANYON - MARCH 2007

EXERCISE CONDITIONING: AN ADVENTURE BEFORE THE ADVENTURE

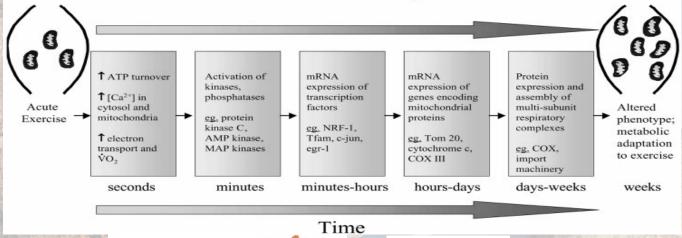
Just after dawn - six weeks from today - a large contingent of T254 scouts and adult leaders will step from the 7200 ft South Rim and begin their descent into the Grand Canyon. A few groups will start on the snow-covered rocks of the South Kaibab trail. The Paiute Indians used the word "Kaibab" to refer to the giant canyon - "Mountain Lying Down". Indeed, though the descent of this mile-high mountain comes first, gravity will be a presence with each stride for the entire three days of this adventure.

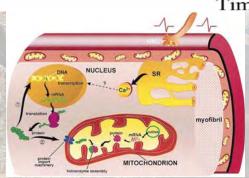
Our ability to move depends on the coordinated development of tension to do work against inertia, friction, and gravitational acceleration. The specialized cells that perform this work are organized as skeletal muscles. Packed into each skeletal muscle cell are thousands of membrane-enclosed metabolic power stations - mitochondria - that function to produce millions of ATP molecules per second. ATP is the cell's ultimate energy currency and is the fuel consumed in many locations in the cell (producing ADP as a recyclable byproduct). ATP powers the engine of the sliding actin-myosin interaction that is the basis of muscle contraction-and-relaxation necessary for motion. Delivery of glucose and triglyceride breakdown products (pyruvate and fatty acids) from the cell cytoplasm to the mitochondrial surface is the only significant participation of the cell at large in energy metabolism. Mitochondria are the oxidation furnaces that do all the heavy lifting of cellular energy supply. (The oxidative reactions, however, occur incrementally and produce relatively little heat; electron transport and generation of a proton (H⁺) gradient across the inner mitochondrial membrane is the actual potential energy source used for conversion of ADP back into ATP.)

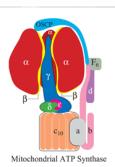
Without an abundance of mitochondrial activity in the cell, however, pyruvate and fatty acids accumulate, lactic acid is formed, and muscle activity is inhibited. How then to increase the number and activity of your mitochondria in the time remaining, given the challenge that lies ahead? The answer is to implement a routine of conditioning exercise now, 30 minutes or so in duration, at least 4 days a week.

In reaction to such a stimulus, muscle cell mitochondria have an unusual response: they begin to divide and replicate themselves. Interestingly, they do this by using their own circular, single-stranded DNA as a replication template, acting similarly to prokaryotic cells (bacteria) in this regard.

Established sequence of exercise-induced events leading to mitochondrial biogenesis








It is well known that endurance training, employing an appropriate duration per day, frequency per week, and submaximal intensity per exercise bout, can produce an increase in mitochondrial content, usually ranging from 50 to 100% within a 6 wk period. This directly results in improved endurance performance, largely independent of the much smaller training-induced changes in maximal oxygen consumption.

J Appl Physiol 90: 1137–1157, 2001



I encourage all those preparing for the T254 Expedition to the Grand Canyon to begin training today to ensure themselves adequate mitochondria for this adventure.